



HAL
open science

Black-box Optimization Benchmarking of NIPOP-aCMA-ES and NBIPOP-aCMA-ES on the BBOB-2012 Noiseless Testbed

Ilya Loshchilov, Marc Schoenauer, Michèle Sebag

► **To cite this version:**

Ilya Loshchilov, Marc Schoenauer, Michèle Sebag. Black-box Optimization Benchmarking of NIPOP-aCMA-ES and NBIPOP-aCMA-ES on the BBOB-2012 Noiseless Testbed. Workshop Proceedings of the GECCO Genetic and Evolutionary Computation Conference, Jul 2012, Philadelphia, United States. hal-00737409

HAL Id: hal-00737409

<https://inria.hal.science/hal-00737409v1>

Submitted on 1 Oct 2012

HAL is a multi-disciplinary open access archive for the deposit and dissemination of scientific research documents, whether they are published or not. The documents may come from teaching and research institutions in France or abroad, or from public or private research centers.

L'archive ouverte pluridisciplinaire **HAL**, est destinée au dépôt et à la diffusion de documents scientifiques de niveau recherche, publiés ou non, émanant des établissements d'enseignement et de recherche français ou étrangers, des laboratoires publics ou privés.

Black-box Optimization Benchmarking of NIPOP-aCMA-ES and NBIPOP-aCMA-ES on the BBOB-2012 Noiseless Testbed

Ilya Loshchilov
TAO, INRIA Saclay
U. Paris Sud, F-91405 Orsay

Marc Schoenauer
TAO, INRIA Saclay
U. Paris Sud, F-91405 Orsay
firstname.lastname@inria.fr

Michèle Sebag
CNRS, LRI UMR 8623
U. Paris Sud, F-91405 Orsay

ABSTRACT

In this paper, we study the performance of NIPOP-aCMA-ES and NBIPOP-aCMA-ES, recently proposed alternative restart strategies for CMA-ES. Both algorithms were tested using restarts till a total number of function evaluations of $10^6 D$ was reached, where D is the dimension of the function search space. We compared new strategies to CMA-ES with IPOP and BIPOP restart schemes, two algorithms with one of the best overall performance observed during the BBOB-2009 and BBOB-2010. We also present the first benchmarking of BIPOP-CMA-ES with the weighted active covariance matrix update (BIPOP-aCMA-ES).

The comparison shows that NIPOP-aCMA-ES usually outperforms IPOP-aCMA-ES and has similar performance with BIPOP-aCMA-ES, using only the regime of increasing the population size. The second strategy, NBIPOP-aCMA-ES, outperforms BIPOP-aCMA-ES in dimension 40 on weakly structured multi-modal functions thanks to the adaptive allocation of computation budgets between the regimes of restarts.

Categories and Subject Descriptors

G.1.6 [Numerical Analysis]: Optimization—*global optimization, unconstrained optimization*; F.2.1 [Analysis of Algorithms and Problem Complexity]: Numerical Algorithms and Problems

General Terms

Algorithms

Keywords

Benchmarking, black-box optimization, evolution strategy, CMA-ES, self-adaptation, restart strategies

1. INTRODUCTION

Permission to make digital or hard copies of all or part of this work for personal or classroom use is granted without fee provided that copies are not made or distributed for profit or commercial advantage and that copies bear this notice and the full citation on the first page. To copy otherwise, to republish, to post on servers or to redistribute to lists, requires prior specific permission and/or a fee.

GECCO '12, July 7–11, 2012, Philadelphia, USA.

Copyright 2012 ACM 978-1-4503-0073-5/10/07 ...\$10.00.

The CMA-ES algorithm is a stochastic optimizer, searching the continuous space \mathbb{R}^D by sampling λ candidate solutions from a multivariate normal distribution [9, 8]. It exploits the best μ solutions out of the λ ones to adaptively estimate the local covariance matrix of the objective function, in order to increase the probability of successful samples in the next iteration. The information about the remaining (worst $\lambda - \mu$) solutions is used only implicitly during the selection process.

The CMA-ES has been extended to active $(\mu/\mu_I, \lambda)$ -CMA-ES [11] and *weighted* active $(\mu/\mu_w, \lambda)$ -CMA-ES (aCMA-ES [10]), where the information about worst $\lambda - \mu$ points can be also taken into account to reduce the variance of the mutation distribution in unpromising directions. However, aCMA-ES no longer guarantees the positive-definiteness of the covariance matrix, possibly resulting in algorithmic instability. The instability issues can however be numerically controlled during the search; as a matter of fact they are never observed on the BBOB benchmark suite.

Two versions of CMA-ES with restarts have been proposed to handle multi-modal functions: IPOP-CMA-ES [1] was ranked first on the continuous optimization benchmark at CEC 2005 [4, 3]; and BIPOP-CMA-ES [5] showed the best results together with IPOP-CMA-ES on the black-box optimization benchmark (BBOB) in 2009 and 2010.

The restart strategies of CMA-ES can be viewed as a noisy optimization problem of proper hyper-parameters of the CMA-ES in a 2D space (population size, initial step-size). In this paper we study the performance of two alternative restart strategies for CMA-ES, NIPOP-aCMA-ES and NBIPOP-aCMA-ES. The interested reader is referred to [12] for an in-depth presentation and discussion of these algorithms.

2. THE ALGORITHMS

2.1 The IPOP-aCMA-ES

A search for the global optima of multimodal function can be difficult if the number of local optima is high. For the specific case of the CMA-ES algorithm it has been observed that the probability and the overall number of function evaluations to reach the optima are very sensitive to the population size [8]. The default population size $\lambda_{default}$, tuned for uni-modal functions, is not always sufficiently large for multi-modal functions. This observation led to an idea to restart the CMA-ES, each time with larger population size [1] to perform a more global search. The restart $(\mu/\mu_w, \lambda)$ -

CMA-ES with increasing population (IPOP-CMA-ES [1]) launches independent restarts and double the population size each time at least one of the stopping criterions is met. The IPOP-aCMA-ES is an extension of the *weighted* active CMA-ES in IPOP restart scheme [10], which usually performs not worse than IPOP-CMA-ES on noiseless and noisy functions.

2.2 The BIPOP-aCMA-ES

In BIPOP-CMA-ES after the first single run with default population size, we restart the algorithm in one of two possible regimes and account the budget of function evaluations spent in the corresponding regime. Each time we restart the algorithm, we use the regime with smallest budget used so far.

Under the first regime we double the population size $\lambda_{large} = 2^{i_{restart}} \lambda_{default}$ in each restart $i_{restart}$ and use some fixed initial step-size $\sigma_{large}^0 = \sigma_{default}^0$. This regime corresponds to the IPOP-CMA-ES.

Under the second regime we restart the CMA-ES with some small population size λ_{small} and step-size σ_{small}^0 , where λ_{small} is set to

$$\lambda_{small} = \left[\lambda_{default} \left(\frac{1}{2} \frac{\lambda_{large}}{\lambda_{default}} \right)^{U[0,1]^2} \right], \quad (1)$$

Here $U[0, 1]$ denote independent uniformly distributed numbers in $[0, 1]$ and $\lambda_{small} \in [\lambda_{default}, \lambda/2]$. The initial step-size is set to $\sigma_{small}^0 = \sigma_{default}^0 \times 10^{-2U[0,1]}$.

In each restart, BIPOP-CMA-ES selects the restart regime with less function evaluations. Clearly, the second regime consumes less function evaluations than the doubling regime; it is therefore launched more often.

The BIPOP-aCMA-ES, an extension of BIPOP-CMA-ES to the case of the *weighted* active covariance matrix update (*weighted* active $(\mu/\mu_w, \lambda)$ -CMA-ES in BIPOP restart scheme), will be for the first time benchmarked in this paper.

2.3 The NIPOP-aCMA-ES

In NIPOP-aCMA-ES in addition to increasing of population size in each restart, we also decrease the initial step-size by some factor $k_{\sigma dec}$. In this study we choose $k_{\sigma dec} = 1.6$ such that σ value after 9 restarts roughly corresponds to the minimum possible initial $\sigma = 10^{-2\sigma_{default}}$ used for BIPOP-CMA-ES.

2.4 The NBIPOP-aCMA-ES

In NBIPOP-aCMA-ES as well as in BIPOP-aCMA-ES we have two restart regimes:

- i). Double the population size and decrease the initial step-size by $k_{\sigma dec} = 1.6$ (NIPOP-aCMA-ES).
- ii). Launch CMA-ES with default population size $\lambda_{default}$ and $\sigma^0 = \sigma_{default}^0 \times 10^{-2U[0,1]}$.

In contrast with BIPOP-CMA-ES, where both regimes have the same budget, the budget is adapted here according to the performance of the regime: the best solutions x_A^* and x_B^* found by regimes A and B are used as an estimator of their quality. We thus allocate $k_{budget} = 2$ times larger computation budget for regime A if it performs better than B (i.e., if x_A^* is better than x_B^*), and vice versa.

2.5 The Benchmarked Algorithms

For benchmarking we consider four CMA-ES algorithms

in restart scenario: IPOP-aCMA-ES [10], BIPOP-aCMA-ES as an extension of BIPOP-CMA-ES [5], NIPOP-aCMA-ES and NBIPOP-aCMA-ES [12]. In $(\mu/\mu_w, \lambda)$ -CMA-ES part of these algorithms we use default parameters as given in [10] and [5].

The maximum budget of function evaluations is $10^6 D$ and the initial step-size $\sigma_{default}^0 = 2.0$.

3. RESULTS

Results from experiments according to [6] on the benchmark functions given in [2, 7] are presented in Figures 1, 2 and 3 and in Tables 1 and 2. The **expected running time (ERT)**, used in the figures and table, depends on a given target function value, $f_t = f_{opt} + \Delta f$, and is computed over all relevant trials (on the first 15 instances) as the number of function evaluations executed during each trial while the best function value did not reach f_t , summed over all trials and divided by the number of trials that actually reached f_t [6, 13]. **Statistical significance** is tested with the rank-sum test for a given target Δf_t (10^{-8} as in Figure 1) using, for each trial, either the number of needed function evaluations to reach Δf_t (inverted and multiplied by -1), or, if the target was not reached, the best Δf -value achieved, measured only up to the smallest number of overall function evaluations for any unsuccessful trial under consideration.

All benchmarked here algorithms represent $(\mu/\mu_w, \lambda)$ -CMA-ES before the first restart occurs, therefore, the results are very similar for the uni-modal functions, where the optimum usually can be found without restarts. We show the results in 40-D instead of 20-D, because the difference between algorithms is more significant in higher dimensions.

NIPOP-aCMA-ES. On 6 out of 12 test functions (f_{15} , f_{16} , f_{17} , f_{18} , f_{23} , f_{24}) NIPOP-aCMA-ES obtains the best known results for BBOB-2009 and BBOB-2010 workshops. On f_{23} Katsuuras and f_{24} Lunacek bi-Rastrigin, NIPOP-aCMA-ES has a speedup of a factor from 2 to 3, as expected. It performs unexpectedly well on f_{16} Weierstrass functions, 7 times faster than IPOP-aCMA-ES and almost 3 times faster than BIPOP-aCMA-ES. Overall, according to Fig. 3, NIPOP-aCMA-ES performs as well as BIPOP-aCMA-ES, while restricted to only one regime of increasing population size.

NBIPOP-aCMA-ES. Thanks to the first regime of increasing population size, NBIPOP-aCMA-ES inherits some results of NIPOP-aCMA-ES. However, on functions where the population size does not play any important role, it performs significantly better than BIPOP-aCMA-ES. This is the case for f_{21} Gallagher 101 peaks and f_{22} Gallagher 21 peaks functions, where NBIPOP-aCMA-ES has a speedup of a factor of 6. It seems that the adaptive choice between two regimes works efficiently on all functions except on f_{16} Weierstrass, where NBIPOP-aCMA-ES incorrectly prefers small populations. This leads to a loss of a factor of 4 in comparison to NIPOP-aCMA-ES, while a factor of 1.5 is expected in the case of correct adaptation. An interesting result is a comparatively good performance of NBIPOP-aCMA-ES on 5-dimensional f_4 Skew Rastrigin Bueche multi-modal function, where NBIPOP-aCMA-ES is the only algorithm among 4 tested here, which is able to find the global optimum in 9 out of 15 runs. According to Fig. 3, NBIPOP-aCMA-ES performs better than BIPOP-aCMA-ES on weakly structured multi-modal functions, showing

overall best results for BBOB-2009 and BBOB-2010 workshops in dimensions 20 and 40.

4. CONCLUSION

In this paper, we have compared the recently proposed restart strategies for aCMA-ES, NIPOP-aCMA-ES and NBIPOP-aCMA-ES with the IPOP-aCMA-ES and BIPOP-aCMA-ES. The main message of the paper is that the decreasing of initial step-size makes IPOP restart scenario more robust and sometimes even comparable to BIPOP scenario on noiseless functions. We also suppose that the adaptation of the computation budgets of different restart regimes is a promising idea for black-box optimization and should be further investigated.

5. ACKNOWLEDGMENTS

This work was partially funded by FUI of System@tic Paris-Region ICT cluster through contract DGT 117 407 *Complex Systems Design Lab (CSDL)*.

6. REFERENCES

- [1] A. Auger and N. Hansen. A restart CMA evolution strategy with increasing population size. In *Proceedings of the IEEE Congress on Evolutionary Computation (CEC 2005)*, pages 1769–1776. IEEE Press, 2005.
- [2] S. Finck, N. Hansen, R. Ros, and A. Auger. Real-parameter black-box optimization benchmarking 2009: Presentation of the noiseless functions. Technical Report 2009/20, Research Center PPE, 2009. Updated February 2010.
- [3] S. García, D. Molina, M. Lozano, and F. Herrera. A study on the use of non-parametric tests for analyzing the evolutionary algorithms' behaviour: a case study on the CEC'2005 special session on real parameter optimization. *Journal of Heuristics*, 15:617–644, 2009.
- [4] N. Hansen. Compilation of results on the 2005 CEC benchmark function set. Online, May 2006.
- [5] N. Hansen. Benchmarking a BI-population CMA-ES on the BBOB-2009 function testbed. In F. Rothlauf, editor, *GECCO (Companion)*, pages 2389–2396. ACM, 2009.
- [6] N. Hansen, A. Auger, S. Finck, and R. Ros. Real-parameter black-box optimization benchmarking 2012: Experimental setup. Technical report, INRIA, 2012.
- [7] N. Hansen, S. Finck, R. Ros, and A. Auger. Real-parameter black-box optimization benchmarking 2009: Noiseless functions definitions. Technical Report RR-6829, INRIA, 2009. Updated February 2010.
- [8] N. Hansen and S. Kern. Evaluating the cma evolution strategy on multimodal test functions. In *PPSN'04*, pages 282–291, 2004.
- [9] N. Hansen and A. Ostermeier. Completely derandomized self-adaptation in evolution strategies. *Evolutionary Computation*, 9(2):159–195, 2001.
- [10] N. Hansen and R. Ros. Benchmarking a weighted negative covariance matrix update on the BBOB-2010 noiseless testbed. In *GECCO '10: Proceedings of the 12th annual conference comp on Genetic and evolutionary computation*, pages 1673–1680, New York, NY, USA, 2010. ACM.
- [11] G. A. Jastrebski and D. V. Arnold. Improving evolution strategies through active covariance matrix adaptation. In *IEEE Congress on Evolutionary Computation – CEC 2006*, pages 2814–2821, 2006.
- [12] I. Loshchilov, M. Schoenauer, and M. Sebag. Alternative Restart Strategies for CMA-ES. In *Proc. PPSN XII*, page under review, 2012.
- [13] K. Price. Differential evolution vs. the functions of the second ICEO. In *Proceedings of the IEEE International Congress on Evolutionary Computation*, pages 153–157, 1997.

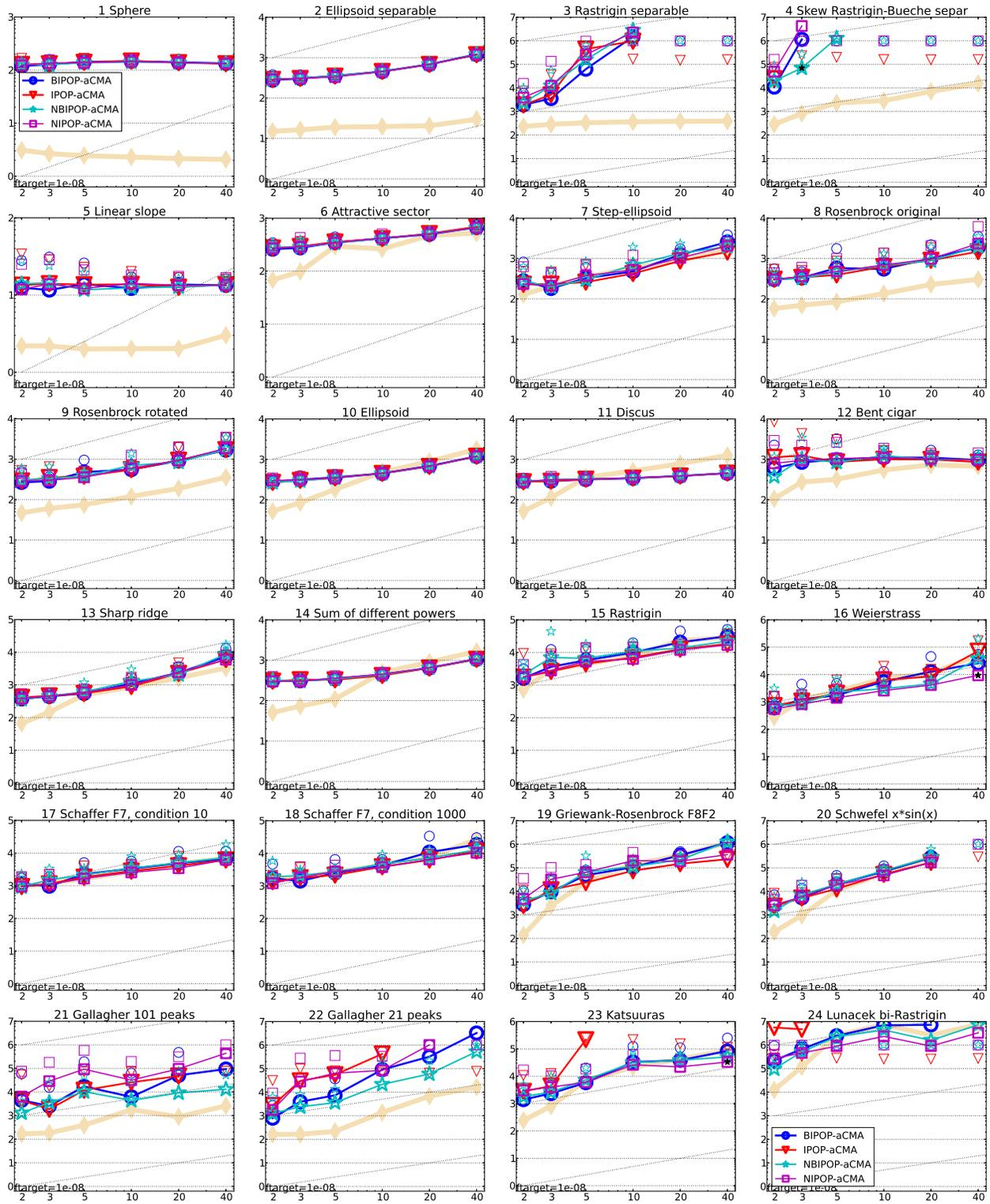


Figure 1: Expected running time (ERT in number of f -evaluations) divided by dimension for target function value 10^{-8} as \log_{10} values versus dimension. Different symbols correspond to different algorithms given in the legend of f_1 and f_{24} . Light symbols give the maximum number of function evaluations from the longest trial divided by dimension. Horizontal lines give linear scaling, slanted dotted lines give quadratic scaling. Black stars indicate statistically better result compared to all other algorithms with $p < 0.01$ and Bonferroni correction number of dimensions (six). Legend: \circ : BIPOP-aCMA, ∇ : IPOP-aCMA, \star : NBIPOP-aCMA, \square : NIPOP-aCMA.

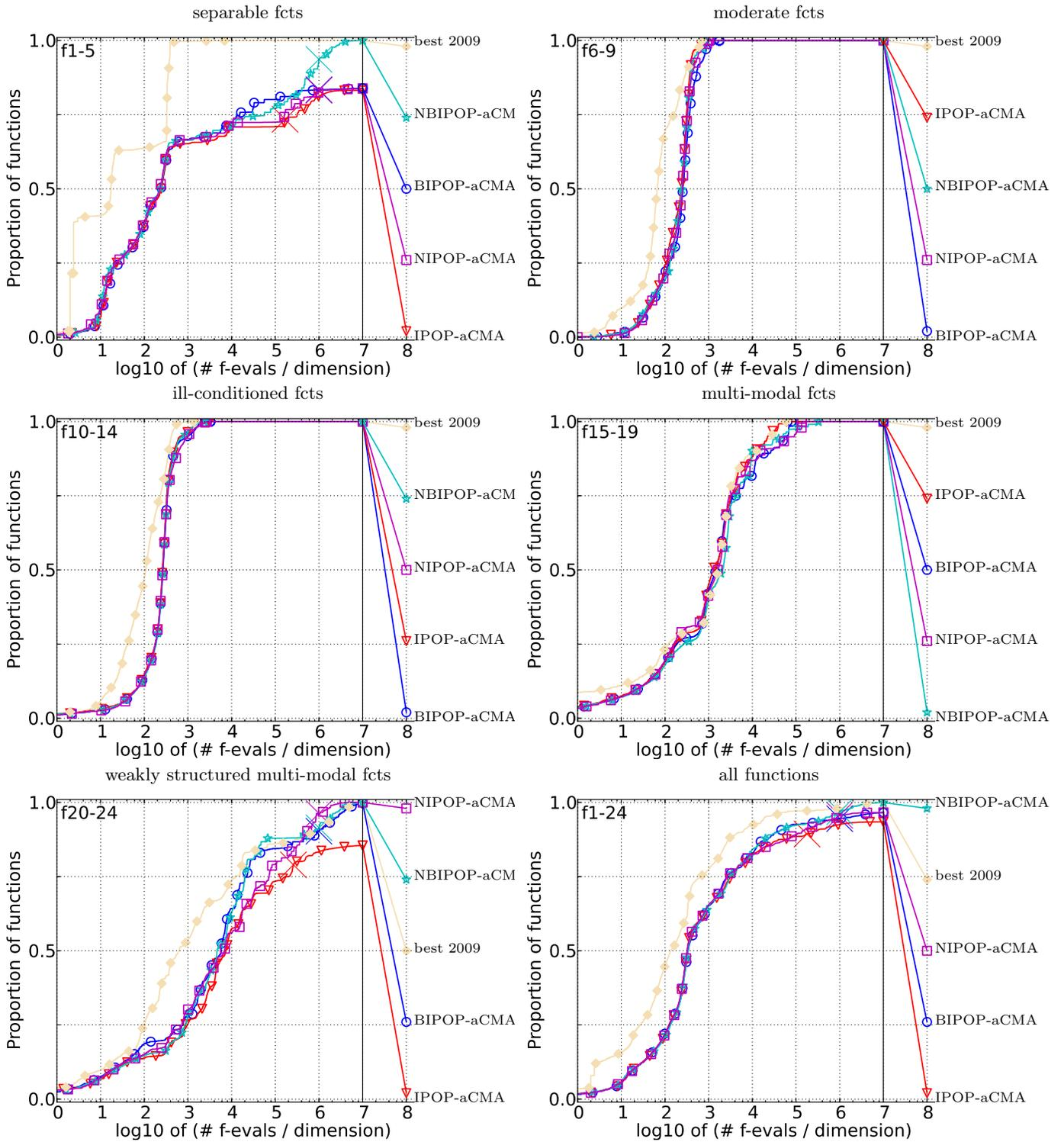


Figure 2: Bootstrapped empirical cumulative distribution of the number of objective function evaluations divided by dimension (FEvals/D) for 50 targets in $10^{[-8..2]}$ for all functions and subgroups in 5-D. The “best 2009” line corresponds to the best ERT observed during BBOB 2009 for each single target.

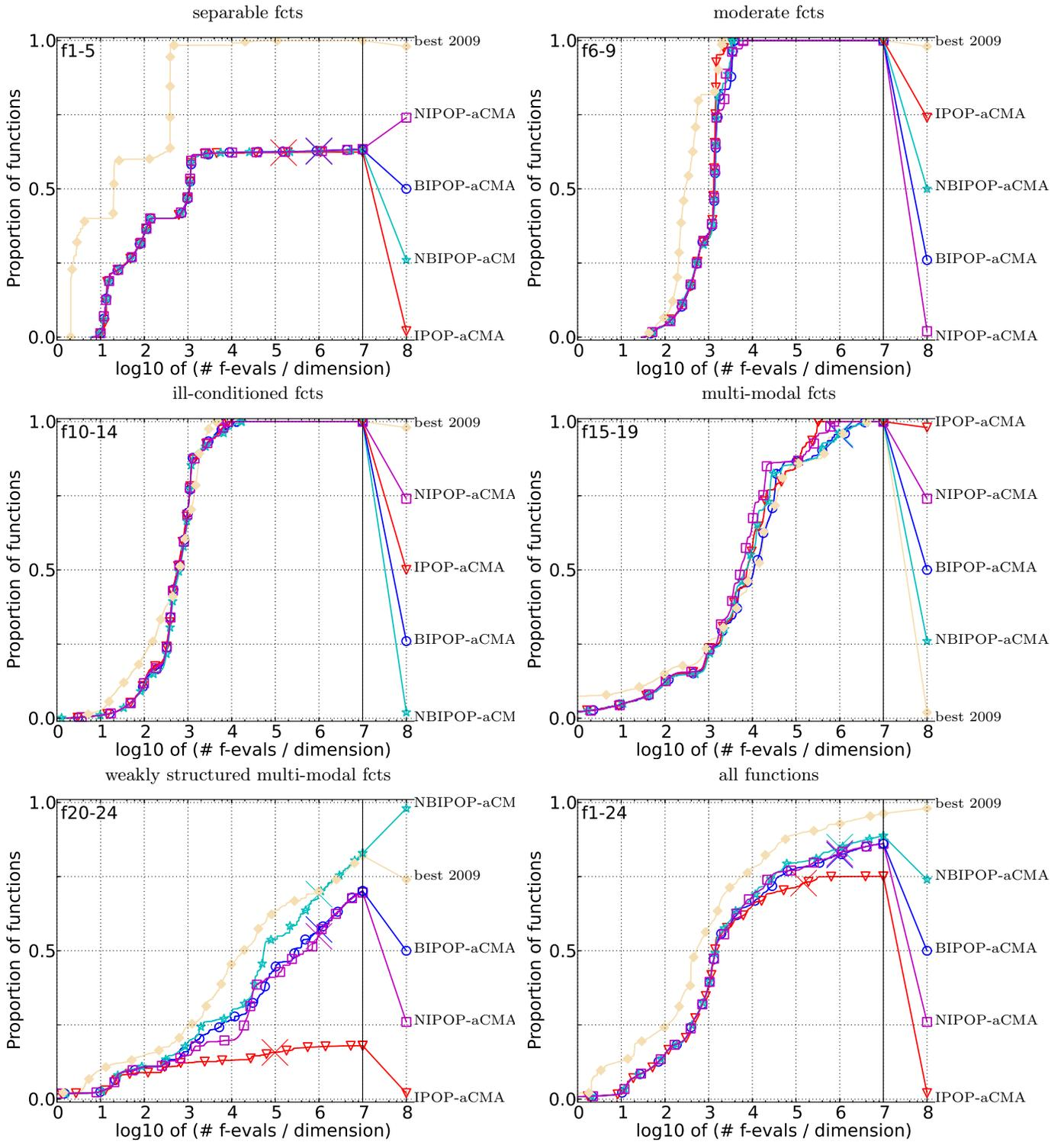


Figure 3: Bootstrapped empirical cumulative distribution of the number of objective function evaluations divided by dimension (FEvals/D) for 50 targets in $10^{[-8..2]}$ for all functions and subgroups in 40-D. The “best 2009” line corresponds to the best ERT observed during BBOB 2009 for each single target.

Δf_{opt}	1e1	1e0	1e-1	1e-3	1e-5	1e-7	#succ	Δf_{opt}	1e1	1e0	1e-1	1e-3	1e-5	1e-7	#succ
f1	11	12	12	12	12	12	15/15	f13	132	195	250	1310	1752	2255	15/15
BIPOP-a	3.1(2)	8.0(3)	15(3)	28(3)	40(5)	52(5)	15/15	BIPOP-a	3.2(2)	3.8(1)	4.3(0.9)	1.2(0.1)	1.2(0.1)	1.1(0.2)	15/15
IPOP-aC	3.2(3)	8.9(3)	15(6)	27(5)	39(5)	51(5)	15/15	IPOP-aC	3.0(2)	4.1(2)	4.2(0.8)	1.2(0.2)	1.2(0.1)	1.1(0.1)	15/15
NBIPOP-a	2.4(2)	8.3(3)	14(2)	27(4)	39(3)	50(3)	15/15	NBIPOP-a	2.7(1)	3.3(2)	3.9(1)	1.1(0.2)	1.2(0.2)	1.2(0.1)	15/15
NIPOP-a	2.7(2)	7.3(3)	14(3)	26(3)	37(2)	50(4)	15/15	NIPOP-a	2.9(2)	4.4(2)	4.7(1)	1.2(0.2)	1.3(0.3)	1.2(0.2)	15/15
Δf_{opt}	1e1	1e0	1e-1	1e-3	1e-5	1e-7	#succ	Δf_{opt}	1e1	1e0	1e-1	1e-3	1e-5	1e-7	#succ
f2	83	87	88	90	92	94	15/15	f14	10	41	58	139	251	476	15/15
BIPOP-a	10(4)	12(3)	14(1)	16(2)	17(2)	18(1)	15/15	BIPOP-a	2.3(3)	2.6(1)	3.3(0.8)	3.9(0.7)	3.9(0.7)	3.2(0.3)	15/15
IPOP-aC	10(3)	12(2)	14(1)	15(1)	16(1)	18(1)	15/15	IPOP-aC	1.5(2)	2.2(1)	3.2(0.8)	3.6(0.5)	3.8(0.6)	2.9(0.3)	15/15
NBIPOP-a	11(3)	12(3)	14(2)	15(2)	17(2)	18(2)	15/15	NBIPOP-a	1.7(2)	2.5(1)	3.6(0.8)	4.1(0.5)	4.2(0.5)	3.2(0.4)	15/15
NIPOP-a	10(3)	12(2)	13(2)	14(2)	16(2)	17(2)	15/15	NIPOP-a	2.1(2)	3.1(1)	3.9(1)	4.3(0.7)	4.0(0.5)	3.2(0.4)	15/15
Δf_{opt}	1e1	1e0	1e-1	1e-3	1e-5	1e-7	#succ	Δf_{opt}	1e1	1e0	1e-1	1e-3	1e-5	1e-7	#succ
f3	716	1622	1637	1646	1650	1654	15/15	f15	511	9310	19369	20073	20769	21359	14/15
BIPOP-a	1.6(2)	12(11)	190(397)	190(395)	190(394)	190(393)	15/15	BIPOP-a	1.5(2)	1.1(0.8)	1.4(1)	1.3(1)	1.3(1)	1.3(1)	15/15
IPOP-aC	1.1(1)	20(11)	1359(1774)	1353(1691)	1350(1687)	1348(1708)	4/15	IPOP-aC	1.5(2)	0.89(0.5)	1.0(0.7)	1.0(0.7)	1.0(0.7)	1.0(0.7)	15/15
NBIPOP-a	0.87(0.3)	13(18)	473(727)	471(723)	470(721)	470(720)	15/15	NBIPOP-a	1.7(2)	0.99(1)	1.6(0.9)	1.6(0.9)	1.5(0.9)	1.5(0.8)	15/15
NIPOP-a	1.4(1)	29(12)	799(1357)	795(1349)	793(1345)	792(1342)	15/15	NIPOP-a	1.4(2)	1.1(0.9)	1.2(0.7)	1.2(0.7)	1.2(0.7)	1.2(0.7)	15/15
Δf_{opt}	1e1	1e0	1e-1	1e-3	1e-5	1e-7	#succ	Δf_{opt}	1e1	1e0	1e-1	1e-3	1e-5	1e-7	#succ
f4	809	1633	1688	1817	1886	1903	15/15	f16	120	612	2662	10449	11644	12095	15/15
BIPOP-a	1.6(1)	1.4e4(1e4)	∞	∞	∞	∞	0/15	BIPOP-a	3.6(2)	3.5(3)	1.8(2)	0.74(1.0)	0.71(0.8)	0.71(0.8)	15/15
IPOP-aC	1.8(1)	∞	∞	∞	∞	∞	0/15	IPOP-aC	3.9(4)	2.4(2)	1.7(2)	0.82(0.7)	0.84(0.6)	0.85(0.6)	15/15
NBIPOP-a	1.7(1)	738(708)	3819(3481)	3547(3233)	3418(3116)	3387(3087)	9/15	NBIPOP-a	2.6(2)	4.6(6)	2.4(2)	0.99(1)	0.94(1.0)	0.93(1.0)	15/15
NIPOP-a	2.8(3)	2.2e4(2e4)	∞	∞	∞	∞	0/15	NIPOP-a	1.8(2)	2.7(5)	1.0(1)	0.56(0.6)	0.55(0.5)	0.57(0.5)	15/15
Δf_{opt}	1e1	1e0	1e-1	1e-3	1e-5	1e-7	#succ	Δf_{opt}	1e1	1e0	1e-1	1e-3	1e-5	1e-7	#succ
f5	10	10	10	10	10	10	15/15	f17	5.2	215	899	3669	6351	7934	15/15
BIPOP-a	5.7(3)	6.9(3)	6.9(3)	6.9(3)	6.9(3)	6.9(3)	15/15	BIPOP-a	3.8(5)	0.86(0.3)	1.1(2)	0.83(0.5)	0.94(0.7)	1.4(0.4)	15/15
IPOP-aC	4.6(2)	6.3(2)	6.8(2)	6.8(2)	6.8(2)	6.8(2)	15/15	IPOP-aC	4.3(5)	0.89(0.4)	0.53(0.2)	0.77(0.5)	1.00(0.5)	1.1(0.9)	15/15
NBIPOP-a	4.2(2)	5.6(2)	5.9(2)	5.9(2)	5.9(2)	5.9(2)	15/15	NBIPOP-a	6.5(6)	5.7(7)	2.1(2)	1.1(1)	1.0(0.6)	1.3(0.7)	15/15
NIPOP-a	4.1(2)	5.9(3)	6.1(3)	6.1(3)	6.1(3)	6.1(3)	15/15	NIPOP-a	5.5(4)	1.00(0.4)	0.88(2)	0.98(0.9)	0.90(0.4)	1.0(0.4)	15/15
Δf_{opt}	1e1	1e0	1e-1	1e-3	1e-5	1e-7	#succ	Δf_{opt}	1e1	1e0	1e-1	1e-3	1e-5	1e-7	#succ
f6	114	214	281	580	1038	1332	15/15	f18	103	378	3968	9280	10905	12469	15/15
BIPOP-a	2.0(1)	1.9(0.8)	2.2(0.5)	1.6(0.3)	1.2(0.2)	1.2(0.1)	15/15	BIPOP-a	1.2(0.3)	2.0(3)	0.62(0.5)	0.76(0.3)	0.86(0.3)	0.98(0.3)	15/15
IPOP-aC	2.5(0.8)	2.1(0.6)	2.2(0.4)	1.6(0.2)	1.2(0.1)	1.2(0.1)	15/15	IPOP-aC	3.5(0.8)	1.6(0.5)	0.70(0.5)	0.77(0.3)	0.80(0.3)	0.84(0.3)	15/15
NBIPOP-a	2.1(1)	1.9(0.6)	2.0(0.6)	1.5(0.3)	1.1(0.2)	1.1(0.2)	15/15	NBIPOP-a	1.0(0.6)	3.1(7)	0.68(0.9)	0.99(0.4)	1.0(0.4)	1.1(0.4)	15/15
NIPOP-a	2.0(0.8)	1.7(0.5)	1.9(0.3)	1.5(0.2)	1.2(0.1)	1.2(0.1)	15/15	NIPOP-a	1.1(0.7)	1.5(1)	0.49(0.6)	0.99(0.7)	1.1(0.7)	1.1(0.4)	15/15
Δf_{opt}	1e1	1e0	1e-1	1e-3	1e-5	1e-7	#succ	Δf_{opt}	1e1	1e0	1e-1	1e-3	1e-5	1e-7	#succ
f7	24	324	1171	1572	1572	1597	15/15	f19	1	1	242	1.2e5	1.2e5	1.2e5	15/15
BIPOP-a	6.9(4)	1.3(1)	1.0(0.9)	0.93(0.7)	0.93(0.7)	0.95(0.7)	15/15	BIPOP-a	22(14)	1466(1186)	186(177)	2.0(1)	2.0(1)	2.0(1)	15/15
IPOP-aC	4.0(3)	0.87(0.2)	0.70(0.6)	0.69(0.5)	0.69(0.5)	0.70(0.5)	15/15	IPOP-aC	14(10)	1207(1125)	123(152)	0.95(0.7)	0.96(0.7)	0.96(0.7)	15/15
NBIPOP-a	4.8(2)	1.3(1)	0.86(0.9)	0.86(0.6)	0.86(0.6)	0.88(0.6)	15/15	NBIPOP-a	20(20)	2026(1762)	156(138)	2.6(4)	2.6(4)	2.6(4)	15/15
NIPOP-a	6.0(3)	1.3(1)	0.93(0.9)	0.99(0.7)	0.99(0.7)	1.1(0.7)	15/15	NIPOP-a	16(16)	1813(1877)	324(473)	2.7(3)	2.7(3)	2.7(3)	15/15
Δf_{opt}	1e1	1e0	1e-1	1e-3	1e-5	1e-7	#succ	Δf_{opt}	1e1	1e0	1e-1	1e-3	1e-5	1e-7	#succ
f8	73	273	336	391	410	422	15/15	f20	16	851	38111	54470	54861	55313	14/15
BIPOP-a	3.0(1)	5.9(5)	6.2(4)	6.2(4)	6.4(4)	6.7(4)	15/15	BIPOP-a	3.4(3)	10(11)	2.4(1)	1.7(0.9)	1.8(0.9)	1.8(0.9)	15/15
IPOP-aC	2.8(1)	3.0(1)	3.6(1)	4.0(1)	4.2(1)	4.5(1.0)	15/15	IPOP-aC	3.9(2)	10(4)	1.4(2)	1.1(1)	1.1(1)	1.1(1)	15/15
NBIPOP-a	2.9(0.9)	4.1(4)	4.6(4)	4.8(3)	5.1(3)	5.3(3)	15/15	NBIPOP-a	3.6(3)	11(12)	2.4(1)	1.8(1)	1.8(1)	1.8(1)	15/15
NIPOP-a	4.1(3)	4.4(5)	4.8(4)	5.0(4)	5.2(4)	5.5(4)	15/15	NIPOP-a	3.2(2)	10(5)	2.1(2)	1.6(1)	1.6(1)	1.7(1)	15/15
Δf_{opt}	1e1	1e0	1e-1	1e-3	1e-5	1e-7	#succ	Δf_{opt}	1e1	1e0	1e-1	1e-3	1e-5	1e-7	#succ
f9	35	127	214	300	335	369	15/15	f21	41	1157	1674	1705	1729	1757	14/15
BIPOP-a	7.9(4)	10(10)	7.7(6)	6.6(5)	6.4(4)	6.3(4)	15/15	BIPOP-a	1.8(0.9)	7.4(8)	49(23)	50(22)	50(22)	49(22)	15/15
IPOP-aC	5.4(1)	6.2(2)	5.7(1)	5.0(1.0)	5.0(0.8)	4.9(0.8)	15/15	IPOP-aC	3.5(1)	7.3(8)	32(36)	33(40)	33(41)	33(41)	14/15
NBIPOP-a	5.2(1)	6.2(3)	5.6(2)	5.0(0.9)	5.0(1.0)	5.0(0.9)	15/15	NBIPOP-a	2.1(2)	11(10)	31(62)	30(61)	30(60)	29(59)	15/15
NIPOP-a	5.6(1)	5.4(2)	5.0(1)	4.6(0.8)	4.6(0.8)	4.6(0.8)	15/15	NIPOP-a	4.1(1)	76(145)	272(620)	269(609)	266(601)	263(591)	15/15
Δf_{opt}	1e1	1e0	1e-1	1e-3	1e-5	1e-7	#succ	Δf_{opt}	1e1	1e0	1e-1	1e-3	1e-5	1e-7	#succ
f10	349	500	574	626	829	880	15/15	f22	71	386	938	1008	1040	1068	14/15
BIPOP-a	2.6(0.9)	2.2(0.6)	2.1(0.3)	2.2(0.3)	1.9(0.1)	2.0(0.1)	15/15	BIPOP-a	14(13)	16(22)	38(92)	36(86)	35(84)	34(82)	15/15
IPOP-aC	2.5(0.8)	2.2(0.3)	2.1(0.3)	2.2(0.3)	1.8(0.2)	1.9(0.2)	15/15	IPOP-aC	8.8(10)	21(26)	65(74)	270(374)	262(364)	257(356)	9/15
NBIPOP-a	2.8(0.8)	2.2(0.5)	2.1(0.2)	2.2(0.2)	1.8(0.2)	1.9(0.2)	15/15	NBIPOP-a	8.9(11)	14(18)	18(19)	17(18)	17(18)	17(17)	15/15
NIPOP-a	2.7(0.7)	2.3(0.3)	2.1(0.3)	2.2(0.3)	1.8(0.2)	1.9(0.2)	15/15	NIPOP-a	4.0(10)	258(468)	338(715)	316(665)	307(644)	300(628)	15/15
Δf_{opt}	1e1	1e0	1e-1	1e-3	1e-5	1e-7	#succ	Δf_{opt}	1e1	1e0	1e-1	1e-3	1e-5	1e-7	#succ
f11	143	202	763	1177	1467	1673	15/15	f23	3.0	518	14249	31654	33030	34256	15/15
BIPOP-a	5.1(2)	4.6(1)	1.4(0.2)	1.1(0.2)	0.94(0.1)	0.91(0.1)	15/15	BIPOP-a	3.2(3)	11(9)	1.6(1)	0.86(0.6)	0.85(0.6)	0.84(0.6)	15/15
IPOP-aC	5.6(0.6)	4.7(0.5)	1.4(0.1)	1.0(0.1)	0.95(0.1)	0.92(0.1)	15/15	IPOP-aC	1.6(1)	20(19)	76(124)	34(56)	33(38)	32(51)	8/15
NBIPOP-a	6.1(1)	5.0(0.8)	1.5(0.2)	1.1(0.1)	0.97(0.1)	0.94(0.1)	15/15	NBIPOP-a	1.6(2)	8.2(8)	1.4(2)	0.97(1)	0.95(1)	1.1(0.9)	15/1

Δf_{opt}	1e1	1e0	1e-1	1e-3	1e-5	1e-7	#succ	Δf_{opt}	1e1	1e0	1e-1	1e-3	1e-5	1e-7	#succ
f1	83	83	83	83	83	83	15/15	f13	2029	6916	8734	71936	98467	1.2e5	15/15
BIPOP-a	9.4(1)	15(2)	21(2)	33(2)	45(3)	58(2)	15/15	BIPOP-a	2.0(0.2)	3.8(3)	5.3(4)	1.3(0.9)	1.6(1)	2.0(1)	15/15
IPOP-aC	9.3(1)	15(1)	21(1)	33(2)	45(2)	57(2)	8/8	IPOP-aC	1.6(0.4)	1.8(1)	5.6(4)	1.4(1)	1.4(0.8)	1.9(0.9)	8/8
NBIPOP-	9.5(1)	15(1)	22(1)	34(0.9)	46(2)	58(1)	15/15	NBIPOP-	2.5(3)	3.2(2)	5.0(4)	1.2(0.9)	2.0(2)	2.8(2)	15/15
NIPOP-a	10(0.8)	15(1)	21(1.0)	34(1)	46(2)	58(1)	15/15	NIPOP-a	2.4(3)	2.4(3)	4.1(4)	1.4(1)	1.6(0.8)	1.7(0.8)	15/15
Δf_{opt}	1e1	1e0	1e-1	1e-3	1e-5	1e-7	#succ	Δf_{opt}	1e1	1e0	1e-1	1e-3	1e-5	1e-7	#succ
f2	796	797	799	800	802	804	15/15	f14	304	616	777	2207	4825	57711	15/15
BIPOP-a	38(3)	45(3)	49(3)	55(3)	57(2)	59(2)	15/15	BIPOP-a	2.5(0.2)	2.3(0.3)	2.9(0.2)	3.5(0.2)	3.9(0.2)	0.59(0.0)	15/15
IPOP-aC	37(3)	43(5)	48(4)	55(3)	57(3)	58(3)	8/8	IPOP-aC	2.5(0.5)	2.3(0.2)	2.9(0.3)	3.4(0.2)	3.9(0.2)	0.57(0.0)	8/8
NBIPOP-	37(3)	43(4)	47(5)	53(4)	57(2)	59(2)	15/15	NBIPOP-	2.5(0.5)	2.4(0.2)	3.0(0.2)	3.5(0.3)	3.9(0.2)	0.59(0.0)	15/15
NIPOP-a	37(4)	43(4)	48(4)	53(3)	57(2)	58(1)	15/15	NIPOP-a	2.5(0.4)	2.3(0.3)	3.0(0.3)	3.4(0.1)	3.8(0.2)	0.60(0.0)	15/15
Δf_{opt}	1e1	1e0	1e-1	1e-3	1e-5	1e-7	#succ	Δf_{opt}	1e1	1e0	1e-1	1e-3	1e-5	1e-7	#succ
f3	15526	15602	15612	15646	15651	15656	15/15	f15	1.9e5	7.9e5	1.0e6	1.1e6	1.1e6	1.1e6	15/15
BIPOP-a	2395(2759)	∞	∞	∞	∞	∞	0/15	BIPOP-a	1.2(0.5)	1.1(0.5)	1.1(0.4)	1.1(0.4)	1.1(0.4)	1.1(0.4)	15/15
IPOP-aC	∞	∞	∞	∞	∞	∞	0/8	IPOP-aC	0.72(0.3)	0.43(0.1)	0.60(0.4)	0.61(0.4)	0.62(0.5)	0.63(0.5)	8/8
NBIPOP-	8177(9018)	∞	∞	∞	∞	∞	0/15	NBIPOP-	1.0(0.4)	0.71(0.3)	0.75(0.3)	0.76(0.3)	0.77(0.3)	0.77(0.3)	15/15
NIPOP-a	4615(5541)	∞	∞	∞	∞	∞	0/15	NIPOP-a	0.92(0.3)	0.61(0.2)	0.55(0.2)	0.56(0.2)	0.57(0.2)	0.58(0.2)	15/15
Δf_{opt}	1e1	1e0	1e-1	1e-3	1e-5	1e-7	#succ	Δf_{opt}	1e1	1e0	1e-1	1e-3	1e-5	1e-7	#succ
f4	15536	15601	15659	15703	15733	2.8e5	6/15	f16	5244	72122	3.2e5	1.4e6	2.0e6	2.0e6	15/15
BIPOP-a	∞	∞	∞	∞	∞	∞	0/15	BIPOP-a	1.3(0.4)	0.96(0.3)	0.80(0.4)	0.54(0.3)	0.50(0.3)	0.51(0.3)	15/15
IPOP-aC	∞	∞	∞	∞	∞	∞	0/8	IPOP-aC	0.91(0.3)	1.1(0.5)	1.0(0.9)	0.51(0.7)	1.4(1)	1.4(1)	8/8
NBIPOP-	∞	∞	∞	∞	∞	∞	0/15	NBIPOP-	0.97(0.3)	0.78(0.4)	0.34(0.1)	0.38(0.3)	0.46(0.4)	0.74(1)	15/15
NIPOP-a	∞	∞	∞	∞	∞	∞	0/15	NIPOP-a	1.2(0.4)	0.65(0.2)	0.23(0.1)	0.21(0.1)	0.16(0.1)	0.18(0.1)	15/15
Δf_{opt}	1e1	1e0	1e-1	1e-3	1e-5	1e-7	#succ	Δf_{opt}	1e1	1e0	1e-1	1e-3	1e-5	1e-7	#succ
f5	98	116	120	121	121	121	15/15	f17	399	4220	14158	51958	1.3e5	2.7e5	14/15
BIPOP-a	4.6(0.7)	4.5(0.8)	4.4(0.7)	4.4(0.7)	4.4(0.7)	4.4(0.7)	15/15	BIPOP-a	1.1(0.3)	0.64(0.2)	1.6(1)	1.1(0.4)	1.1(0.4)	0.87(0.4)	15/15
IPOP-aC	4.8(0.5)	4.7(0.6)	4.5(0.7)	4.5(0.7)	4.5(0.7)	4.5(0.7)	8/8	IPOP-aC	1.0(0.4)	0.52(0.2)	1.3(1)	1.3(0.9)	0.97(0.2)	0.83(0.3)	8/8
NBIPOP-	4.5(0.9)	4.5(0.8)	4.4(0.7)	4.4(0.7)	4.4(0.7)	4.4(0.7)	15/15	NBIPOP-	1.0(0.4)	0.57(0.2)	1.2(1)	1.2(0.5)	1.0(0.3)	0.81(0.3)	15/15
NIPOP-a	4.8(0.7)	4.6(0.8)	4.5(0.8)	4.5(0.8)	4.5(0.8)	4.5(0.8)	15/15	NIPOP-a	0.97(0.3)	0.52(0.1)	0.97(1)	1.00(0.4)	1.1(0.6)	0.70(0.2)	15/15
Δf_{opt}	1e1	1e0	1e-1	1e-3	1e-5	1e-7	#succ	Δf_{opt}	1e1	1e0	1e-1	1e-3	1e-5	1e-7	#succ
f6	3507	5523	7168	11538	15007	19222	15/15	f18	1442	16998	47068	1.9e5	6.7e5	9.5e5	15/15
BIPOP-a	1.6(0.2)	1.5(0.3)	1.4(0.2)	1.3(0.2)	1.3(0.1)	1.3(0.1)	15/15	BIPOP-a	0.94(0.2)	0.51(0.8)	1.0(0.4)	0.98(0.4)	0.88(0.7)	0.67(0.5)	15/15
IPOP-aC	1.5(0.1)	1.4(0.2)	1.4(0.2)	1.3(0.2)	1.3(0.2)	1.3(0.1)	8/8	IPOP-aC	0.96(0.4)	0.68(0.9)	1.0(0.4)	0.66(0.2)	0.45(0.4)	0.48(0.2)	8/8
NBIPOP-	1.5(0.2)	1.4(0.2)	1.3(0.1)	1.2(0.1)	1.2(0.1)	1.2(0.1)	15/15	NBIPOP-	1.0(0.2)	0.97(1)	1.1(0.6)	0.93(0.4)	0.57(0.4)	0.53(0.3)	15/15
NIPOP-a	1.6(0.3)	1.4(0.2)	1.4(0.1)	1.3(0.1)	1.3(0.1)	1.2(0.1)	15/15	NIPOP-a	0.95(0.2)	0.58(0.8)	0.75(0.1)	0.71(0.2)	0.50(0.3)	0.42(0.2)	15/15
Δf_{opt}	1e1	1e0	1e-1	1e-3	1e-5	1e-7	#succ	Δf_{opt}	1e1	1e0	1e-1	1e-3	1e-5	1e-7	#succ
f7	10698	17839	41037	66294	66294	68145	15/15	f19	1	1.4e6	2.6e7	4.5e7	4.5e7	8/15	
BIPOP-a	1.2(0.9)	4.5(2)	2.4(0.9)	1.5(0.6)	1.5(0.6)	1.5(0.6)	15/15	BIPOP-a	396(82)	6.7e4(5e4)	0.87(0.7)	1.2(1)	1.0(0.9)	1.0(1.0)	9/15
IPOP-aC	1.1(0.8)	2.5(0.4) *	1.3(0.4)	0.86(0.3)	0.86(0.3)	0.84(0.3)	8/8	IPOP-aC	462(122)	4.4e4(2e4)	0.57(0.5)	0.34(0.1)	0.20(0.1)	0.20(0.1)	8/8
NBIPOP-	1.2(0.9)	3.2(0.7)	1.8(0.6)	1.2(0.4)	1.2(0.4)	1.1(0.4)	15/15	NBIPOP-	424(90)	8.3e4(6e4)	0.97(0.6)	0.81(0.5)	1.1(0.9)	1.1(0.9)	9/15
NIPOP-a	0.89(0.8)	3.2(1.0)	1.9(0.5)	1.2(0.3)	1.2(0.3)	1.2(0.3)	15/15	NIPOP-a	436(102)	8.2e4(4e4)	1.9(6)	0.48(0.3)	0.32(0.2)	0.32(0.2)	15/15
Δf_{opt}	1e1	1e0	1e-1	1e-3	1e-5	1e-7	#succ	Δf_{opt}	1e1	1e0	1e-1	1e-3	1e-5	1e-7	#succ
f8	7080	10655	11012	11430	11701	11969	15/15	f20	222	1.3e5	1.6e8	∞	∞	∞	0
BIPOP-a	5.5(0.6)	6.1(4)	6.3(4)	6.3(4)	6.2(3)	6.2(3)	15/15	BIPOP-a	4.0(0.4)	9.0(4)	0.34(0.4)	.	.	.	0/15
IPOP-aC	5.4(0.3)	4.7(0.2)	4.9(0.2)	4.9(0.2)	4.9(0.1)	4.9(0.1)	8/8	IPOP-aC	3.9(0.8)	8.1(5)	0.18(0.2)	.	.	.	0/8
NBIPOP-	5.5(0.7)	6.5(4)	6.6(4)	6.6(3)	6.6(3)	6.6(3)	15/15	NBIPOP-	4.0(0.8)	8.5(3)	0.39(0.4)	.	.	.	0/15
NIPOP-a	5.5(0.4)	7.8(8)	7.9(8)	7.8(8)	7.8(8)	7.8(8)	15/15	NIPOP-a	4.0(0.6)	6.5(2)	0.32(0.3)	.	.	.	0/15
Δf_{opt}	1e1	1e0	1e-1	1e-3	1e-5	1e-7	#succ	Δf_{opt}	1e1	1e0	1e-1	1e-3	1e-5	1e-7	#succ
f9	6122	12982	13300	13651	13909	14142	15/15	f21	1044	21144	1.0e5	1.0e5	1.0e5	1.0e5	26/30
BIPOP-a	6.0(0.8)	4.5(3)	4.6(3)	4.7(3)	4.7(3)	4.7(3)	15/15	BIPOP-a	7.5(11)	60(19)	37(56)	37(56)	37(56)	37(55)	15/15
IPOP-aC	6.3(0.7)	4.6(3)	4.7(3)	4.8(3)	4.8(3)	4.8(3)	8/8	IPOP-aC	7.1(11)	421(491)	∞	∞	∞	∞	3e6
NBIPOP-	6.3(0.7)	4.6(3)	4.8(3)	4.8(3)	4.8(3)	4.8(3)	15/15	NBIPOP-	4.9(6)	10(20)	5.1(8)	5.1(8)	5.1(8)	5.1(8)	15/15
NIPOP-a	6.3(0.8)	5.0(3)	5.1(3)	5.2(3)	5.2(3)	5.2(3)	15/15	NIPOP-a	14(22)	440(890)	173(228)	172(227)	171(226)	171(201)	12/15
Δf_{opt}	1e1	1e0	1e-1	1e-3	1e-5	1e-7	#succ	Δf_{opt}	1e1	1e0	1e-1	1e-3	1e-5	1e-7	#succ
f10	25890	30368	36796	56007	65128	70824	15/15	f22	3090	35442	6.5e5	6.5e5	6.5e5	6.5e5	8/30
BIPOP-a	1.2(0.1)	1.1(0.1)	1.0(0.1)	0.77(0.0)	0.70(0.0)	0.66(0.0)	15/15	BIPOP-a	12(20)	343(565)	201(223)	200(222)	200(201)	199(214)	4/15
IPOP-aC	1.2(0.2)	1.1(0.1)	1.1(0.1)	0.78(0.0)	0.71(0.0)	0.67(0.0)	8/8	IPOP-aC	144(492)	93(127)	∞	∞	∞	∞	3e6
NBIPOP-	1.1(0.1)	1.1(0.1)	1.0(0.1)	0.77(0.0)	0.71(0.0)	0.67(0.0)	15/15	NBIPOP-	12(6)	112(120)	32(41)	32(39)	32(40)	32(40)	12/15
NIPOP-a	1.1(0.1)	1.1(0.1)	1.0(0.1)	0.77(0.0)	0.70(0.0)	0.67(0.0)	15/15	NIPOP-a	179(468)	583(914)	∞	∞	∞	∞	4e7
Δf_{opt}	1e1	1e0	1e-1	1e-3	1e-5	1e-7	#succ	Δf_{opt}	1e1	1e0	1e-1	1e-3	1e-5	1e-7	#succ
f11	2368	4855	11681	29749	38949	48211	15/15	f23	7.1	11925	75453	1.3e6	3.2e6	3.4e6	15/15
BIPOP-a	5.0(0.3)	2.6(0.1)	1.2(0.0)	0.51(0.0)	0.42(0.0)	0.37(1e-2)	15/15	BIPOP-a	8.4	7.8(7)	1.3(1)	1.9(1)	1.00(0.4)	0.99(0.4)	15/15
IPOP-aC	5.0(0.3)	2.6(0.1)	1.2(0.0)	0.51(0.0)	0.42(7e-3)	0.37(5e-3)	12/8	IPOP-aC	9.2(13)	∞	∞	∞	∞	∞	4e6
NBIPOP-	5.0(0.2)	2.7(0.1)	1.2(0.0)	0.5											